

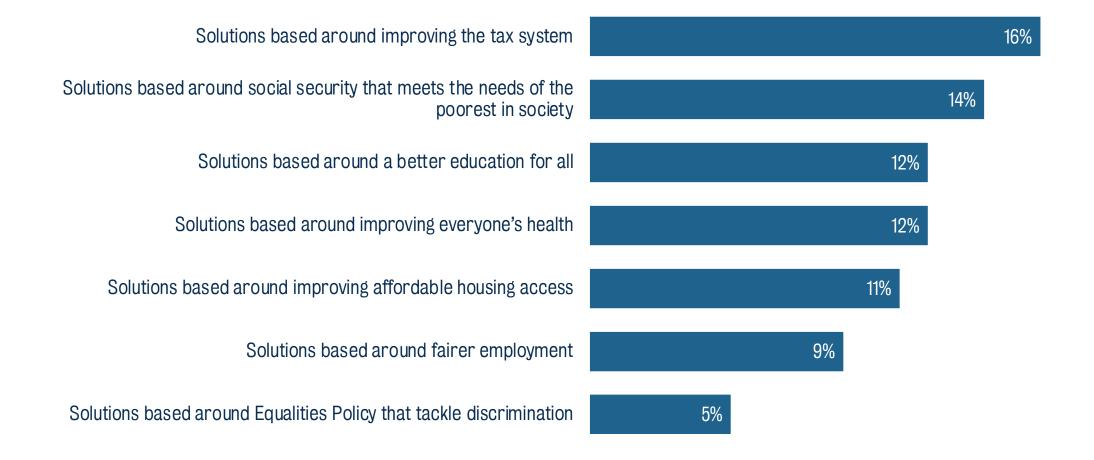
Towards the manifestos: What's the agenda for fixing poverty and tackling inequality?



Solutions for tackling inequality in Britain: what the public think

The big picture: public asked to rank groups of solutions, after going through detailed proposals

Thinking about all the answers you've given above, what solutions do you think would work best to reduce inequality in Britain over the next 10 years? Please rank the answers from one to seven with one being the solution you believe would work best and seven being the solution you think would work least well. (% who rank each as number one)



The detail... 7 policy areas, 4-7 measures in each, 3 questions on each

% who rank each policy as number one in terms of **support** from those presented

	Reduce tax avoidance		
The tax	Introduce a new annual wealth tax on individual net wealth above ${ m \pounds 10}$ million		16%
system	Introduce a 50% top tax rate for those earning £150,000 and above		14%
	Tax income from wealth like income from work with equivalent rates of tax and NI	8%	
	Replace inheritance tax with a 'gift tax'	7%	
The social security system	Ensure benefits for those with ill-health are high enough to prevent poverty		22%
	A Universal Basic Income		20%
	Setting out of work benefit levels to the equivalent of a living wage	8%	
	n Increasing child benefit	8%	
	Increasing the rate of Universal Credit	7%	
	Launching a campaign to raise awareness of benefits amongst those that are eligible	6%	
More	money for schools, smaller class sizes and better Special Educational Needs services		18%
	Provide low-cost childcare for 30 hours a week for children from 18 months of age		14%
Education	Improve the availability of high quality apprenticeships		13%
policy	Reduce the costs of higher education		12%
	Improve careers services to encourage young people to stay in education longer	9%	
	Action to reduce youth unemployment	9%	
	Improving everyone's access to mental health services		23%
Ir	mproving everyone's access to affordable nutritious food such as fruit and vegetables		23%
Haalth	Stronger social care services to relieve carers of some burdens		22%
Health policy	Action to tackle obesity, especially childhood obesity		12%
μοποβ	Better provision of facilities in areas where people have poor health	7%	

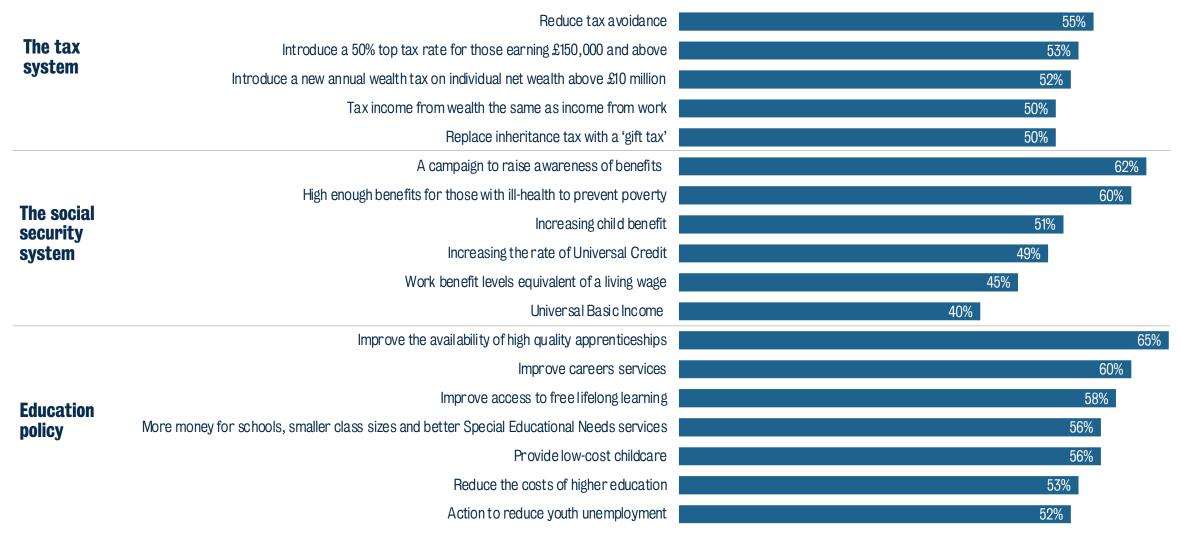
The detail... 7 policy areas, 4-7 measures in each, 3 questions on each...

% who rank each policy as number one in terms of **support** from those presented

	Build more social housing (council housing)	29%
Housing and regeneration	Introduce limits on the amount the private landlords can charge on rents	25%
policy	Introduce subsidies and tax breaks for first time buyers to get a foot on the housing ladder	15%
	Increase investment in transport, homes and public spaces areas outside London and the South East	15%
	Rules to fix Chief Executives' pay, so they can't earn any more than 20x the lowest paid	26%
	Raise the minimum wage from current level of $\pounds 9.50$	25%
Employment rules	Eliminate zero-hour contracts	22%
	Use the public sector to set high quality pay and conditions as an example	7%
	Increase the power of employees in companies	5%
	Making sure men and women are paid the same for the same work	41%
Fenelity	Tackle institutional racism, particularly in schools and the criminal justice system	16%
Equality policy	Teach history of all the cultures in the UK in UK schools	9%
	Positive discrimination to ensure for example women, or ethnic minorities can access opportunities	5%
	Reparations to those who descended from slavery	4%

...quite different pattern on what is seen as credible for governments to introduce

% who think each measure is **credible** (whether you think it is possible for a new UK Government to introduce the idea and that you believe they would follow through with it if they promised it)



...quite different pattern on what is seen as credible for governments to introduce

% who think each measure is **credible** (whether you think it is possible for a new UK Government to introduce the idea and that you believe they would follow through with it if they promised it)

Health policy	Stronger social care services to relieve carers of some burdens	63%
	Improving everyone's access to mental health services	62%
	Improving everyone's access to affordable nutritious food such as fruit and vegetables	61%
	Better provision of facilities in areas where people have poor health	60%
	Action to tackle obesity, especially childhood obesity	59%
Housing and regeneration policy	Introduce subsidies and tax breaks for first time buyers to get a foot on the housing ladder	63%
	Build more social housing (council housing)	60%
	Increase investment in transport, homes and public spaces areas outside London and SE	59%
	Introduce limits on the amount the private landlords can charge on rents	54%
	Raise the minimum wage from current level of $\pounds 9.50$	71%
Free Landstone	Eliminate zero-hour contracts	58%
Employment rules	Increase the power of employees in companies	51%
	Use the public sector to set high quality pay and conditions as an example	49%
	Rules to fix Chief Executives' pay, so they can't earn any more than 20x the lowest paid	49%
Equality policy	Making sure men and women are paid the same for the same work	67%
	Teach history of all the cultures in the UK in UK schools	59%
	Tackle institutional racism	52%
	Positive discrimination to ensure minorities can access opportunities	43%
	Reparations to those who descended from slavery	29%

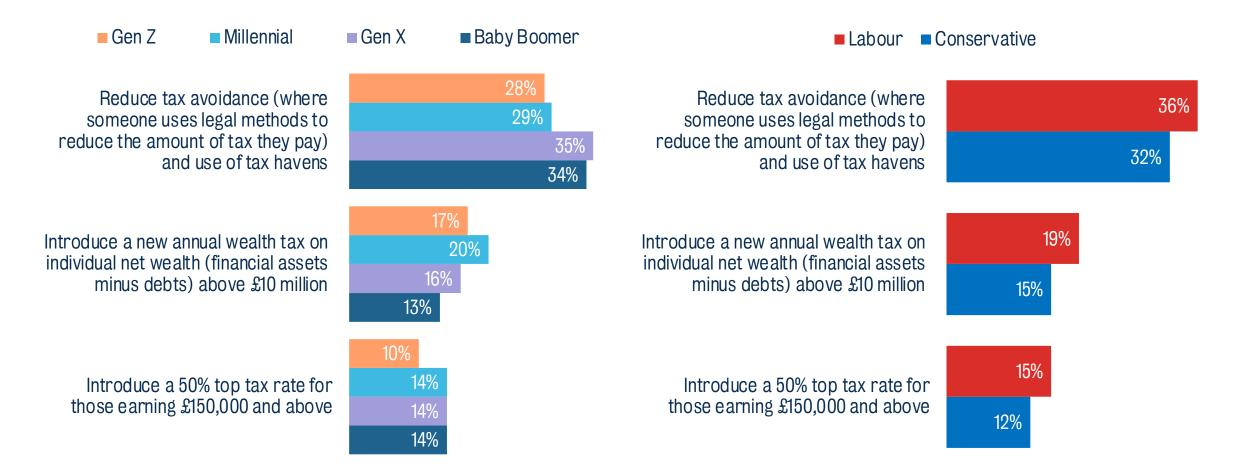
Base: 2,000 UK adults aged 18+, surveyed 27 Feb–6 Mar 2023 20

There are two or three dividing lines on many measures to tackle inequality: age, politics and mindset.

But the big picture is significant consistency, with a few exceptions.

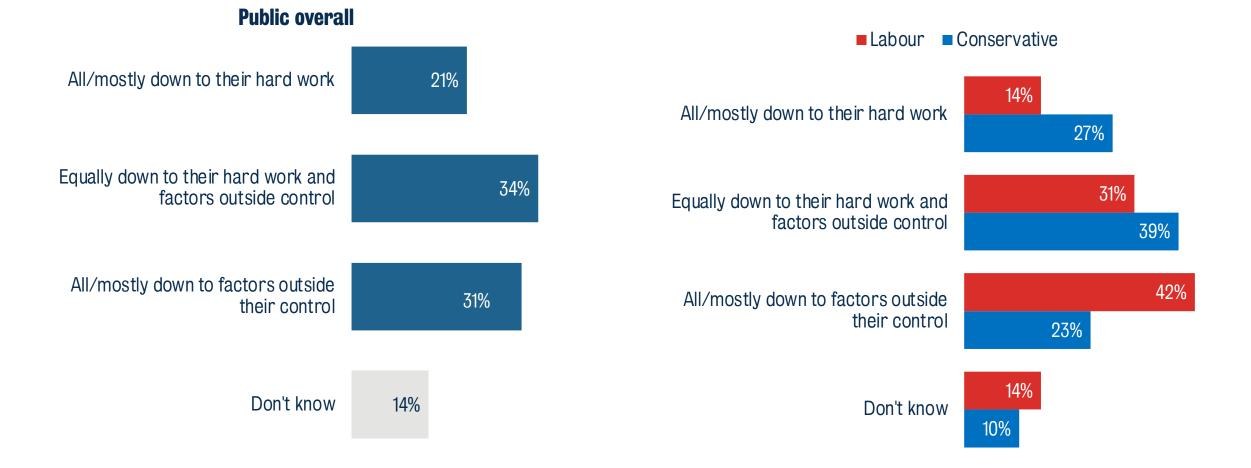
1. For example, there are very consistent views of tax system measures among different generations and voters for the two main parties

The following are ideas put forward by experts to use the tax system to reduce inequality in Britain. Which measures would you support most? Please rank the answers from one to five, with one being the measure you support most, and five being the one you support least. (% who rank each as number one)



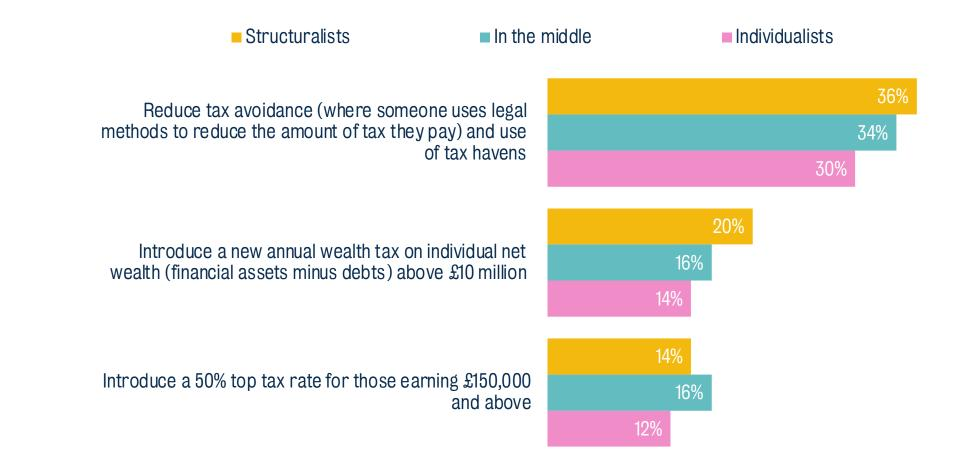
1. A third dividing line? Individualist versus structuralist mindsets

Thinking about the people in the UK who have the most wealth, to what extent do you think their financial wealth (investments, cash) is because of their hard work, or due to factors outside their control?



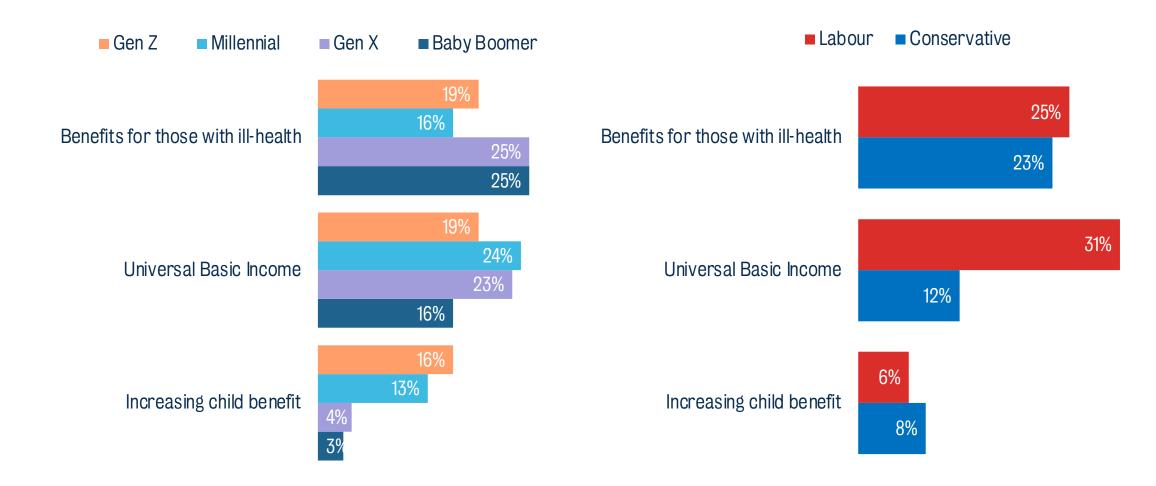
1. But structuralists and individualists are also in broad agreement on the appeal of different tax system solutions

The following are ideas put forward by experts to use the tax system to reduce inequality in Britain. Which measures would you support most? Please rank the answers from one to five, with one being the measure you support most, and five being the one you support least. (% who rank each as number one)



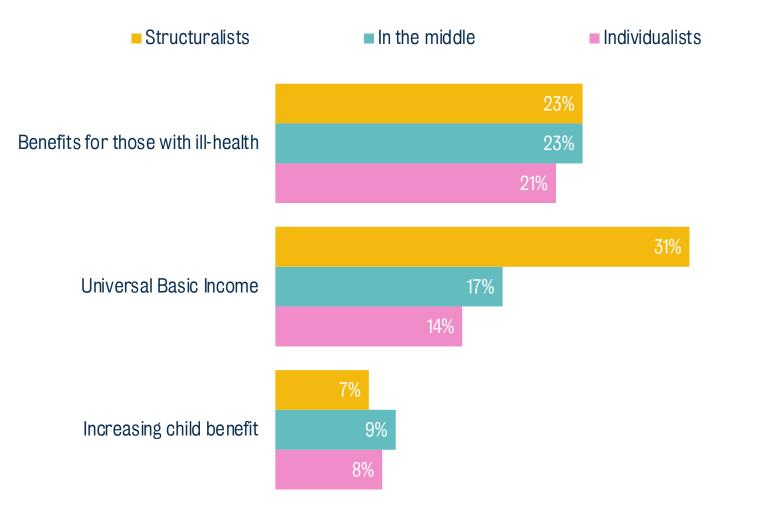
2. There are more marked differences on social security measures

The following are ideas put forward by experts to use the social security system to reduce inequalities in Britain. **Which measures would you support most?** Please rank the answers from one to six, with one being the measure you support most, and six being the one you support least. (% who rank each as number one)



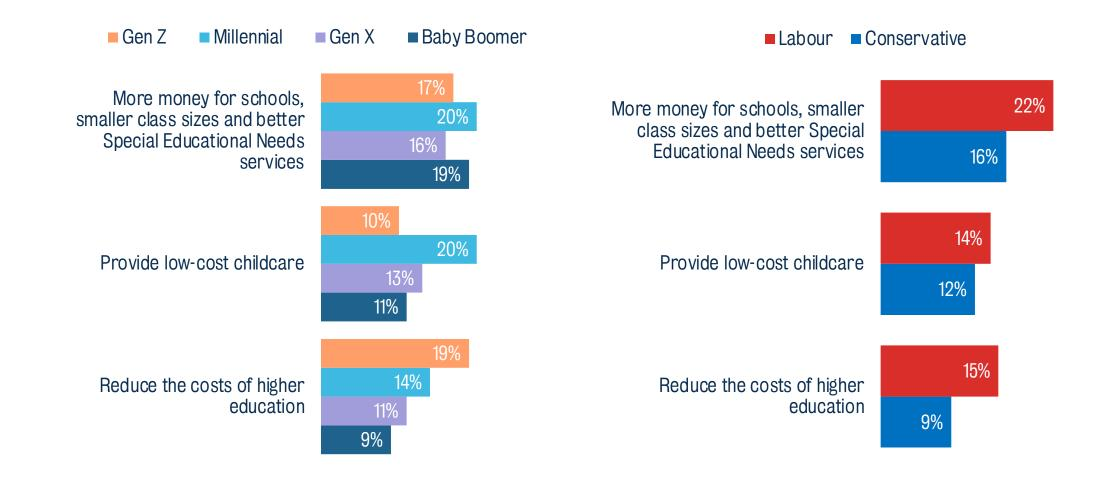
2. The structuralist/individualist split mirrors the Labour/Conservative split

The following are ideas put forward by experts to use the social security system to reduce inequalities in Britain. Which measures would you support most? Please rank the answers from one to six, with one being the measure you support most, and six being the one you support least. (% who rank each as number one)



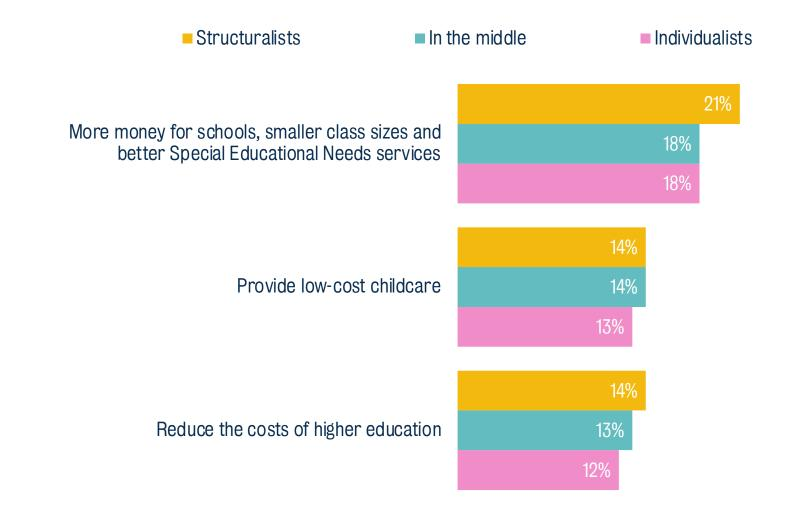
3. Support for education/childcare measures reflects life stage to some extent

The following are ideas put forward by experts to use education policy to reduce inequalities in Britain. Which measures would you support most? Please rank the answers from one to seven, with one being the measure you support most, and seven being the one you support least. (% who rank each as number one)



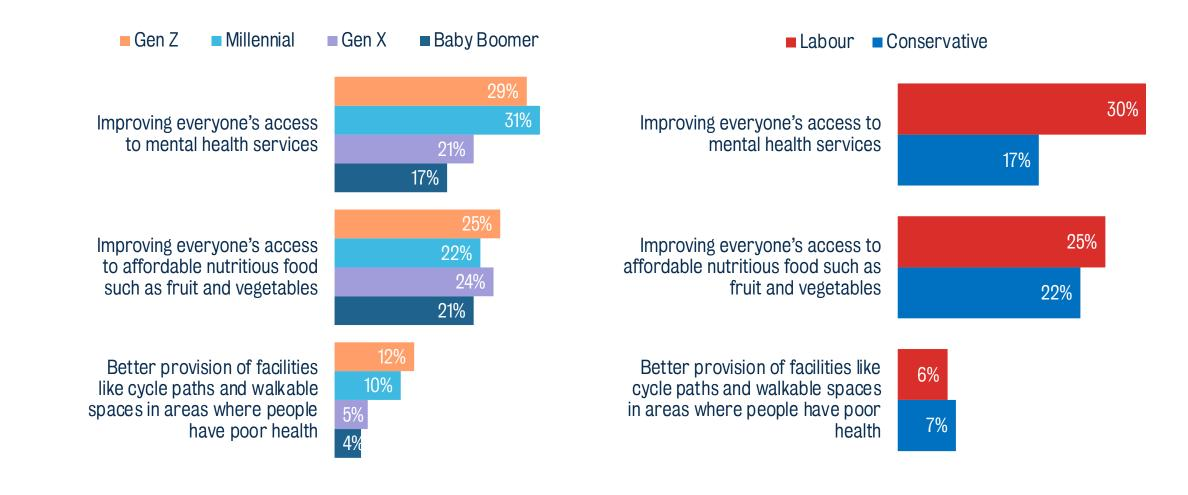
3. There is very little difference between structuralists and individualists

The following are ideas put forward by experts to use education policy to reduce inequalities in Britain. Which measures would you support most? Please rank the answers from one to seven, with one being the measure you support most, and seven being the one you support least. (% who rank each as number one)



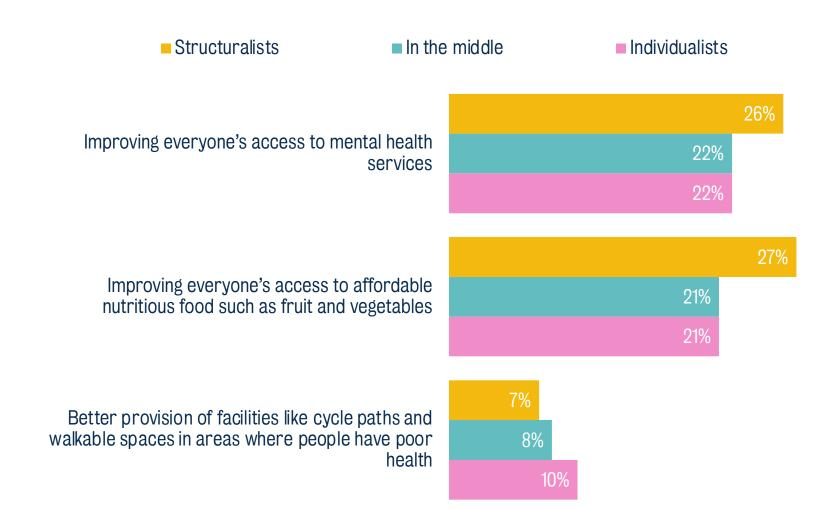
4. There is a bigger divide on mental health support by age and party...

The following are ideas put forward by experts to use health policy to reduce inequalities in Britain. Which measures would you support most? Please rank the answers from one to five, with one being the measure you support most, and five being the one you support least. (% who rank each as number one)



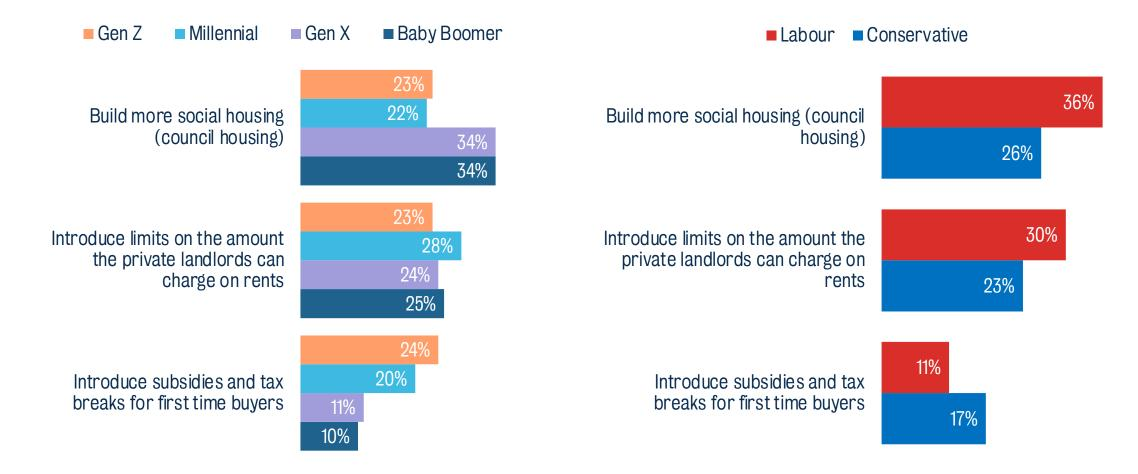
4. ...though less by individualist vs structuralist

The following are ideas put forward by experts to use health policy to reduce inequalities in Britain. Which measures would you support most? Please rank the answers from one to five, with one being the measure you support most, and five being the one you support least. (% who rank each as number one)



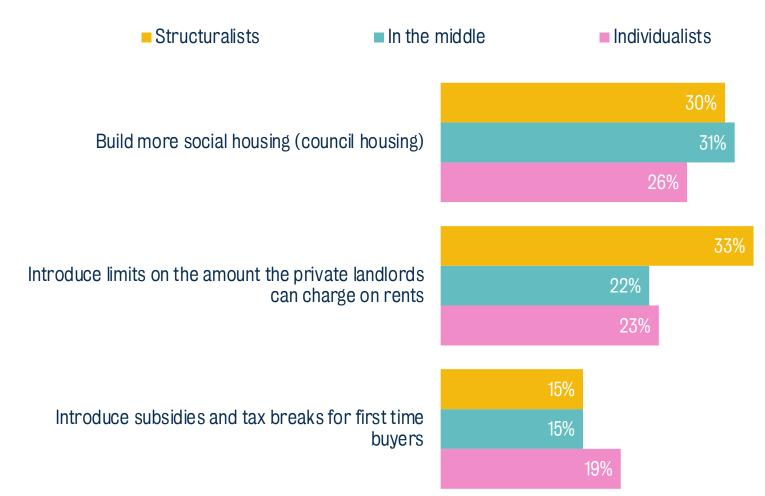
5. Older people and Labour voters are more supportive of building social housing, while the young are more focused than the old on support for first-time buyers

The following are ideas put forward by experts to use housing and regeneration policy to reduce inequalities in Britain. Which measures would you support most? Please rank the answers from one to four, with one being the measure you support most, and four being the one you support least. (% who rank each as number one)



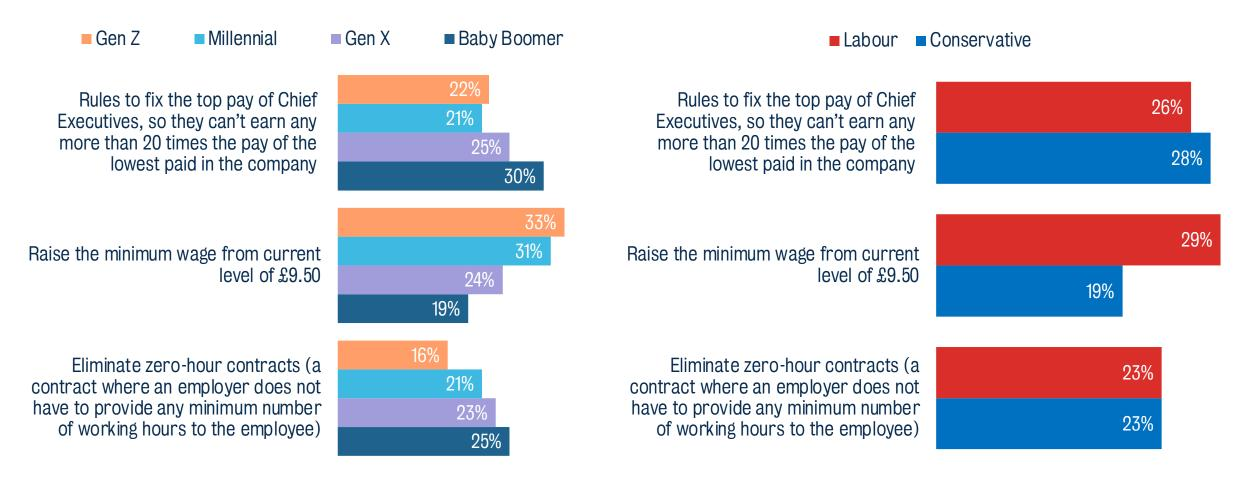
5. Structuralists are more supportive of government intervention to control rents than individualists

The following are ideas put forward by experts to use housing and regeneration policy to reduce inequalities in Britain. Which measures would you support most? Please rank the answers from one to four, with one being the measure you support most, and four being the one you support least. (% who rank each as number one)



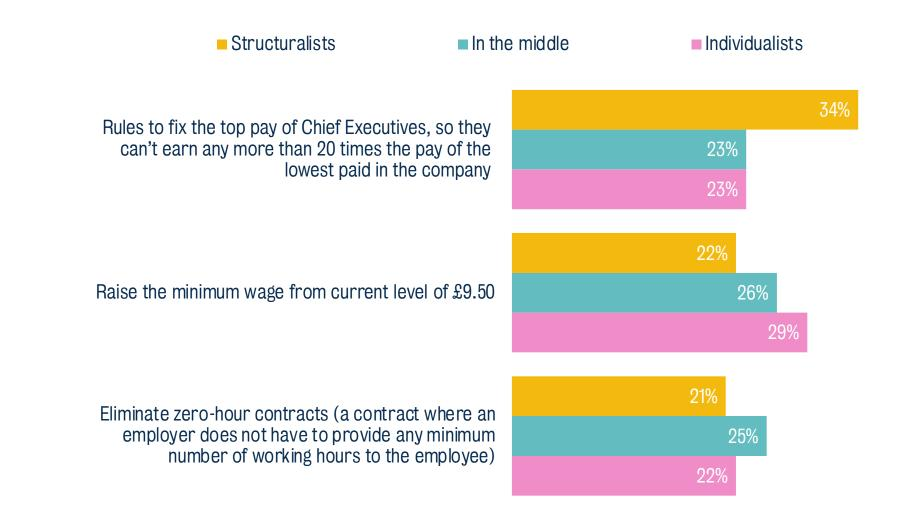
6. Labour and Conservative voters are equally supportive of rules to fix CEO pay, and there are interesting age profiles on minimum wage and zero hours contracts

The following are ideas put forward by experts to use employment rules to reduce inequality in Britain. Which measures would you support most? Please rank the answers from one to five, with one being the measure you support most, and five being the one you support least. (% who rank each as number one)



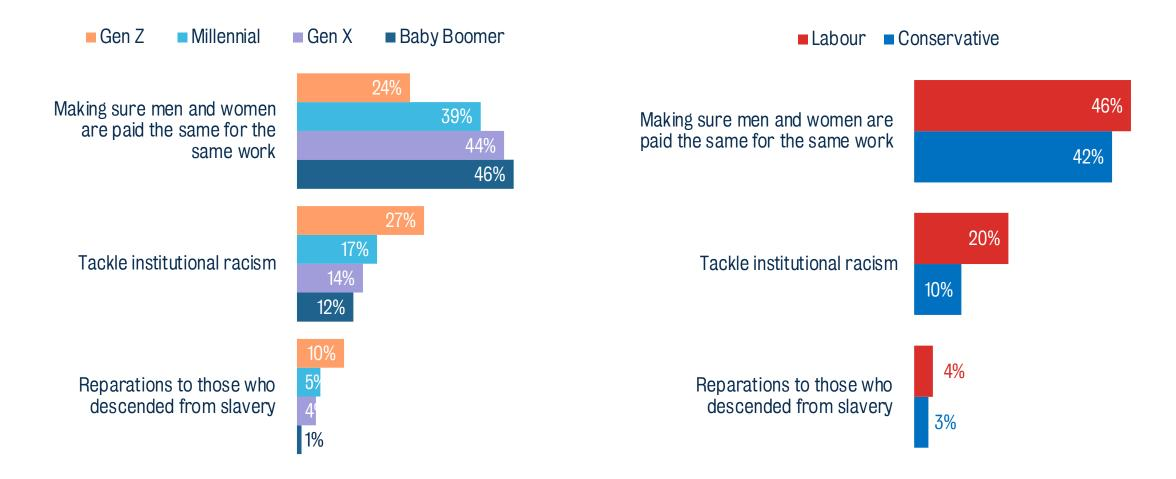
6. Structuralists are more supportive of government intervention to cap CEO pay

The following are ideas put forward by experts to use employment rules to reduce inequality in Britain. **Which measures would you support most?** Please rank the answers from one to five, with one being the measure you support most, and five being the one you support least. (% who rank each as number one)



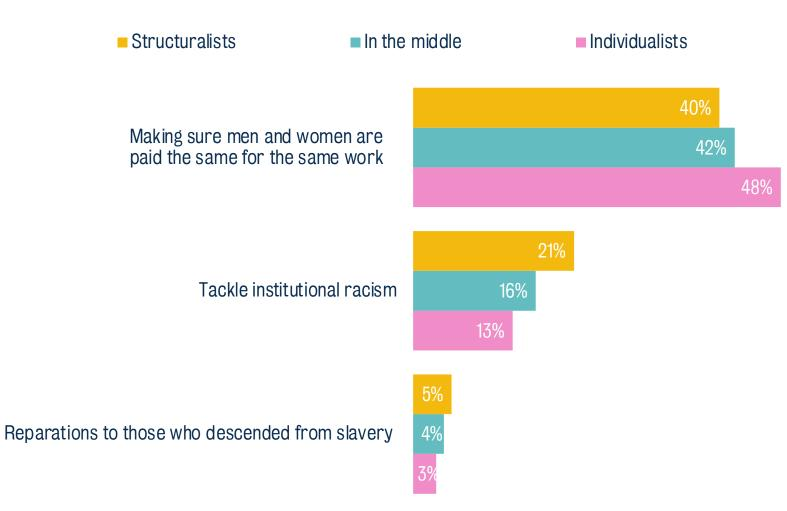
7. Gen Z have a very different profile on equality policies, while Labour voters are more focused than Conservative voters on racism

The following are ideas put forward by experts to use equality policy to reduce inequality in Britain. Which measures would you support most? Please rank the answers from one to five, with one being the measure you support most, and five being the one you support least. (% who rank each as number one)



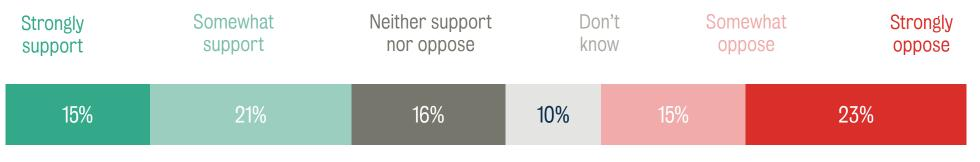
7. All are focused first on equal pay for women and men, with structuralists more focused on racism

The following are ideas put forward by experts to use equality policy to reduce inequality in Britain. Which measures would you support most? Please rank the answers from one to five, with one being the measure you support most, and five being the one you support least. (% who rank each as number one)



We also asked about financial support for younger generations: levels of support are similar for paying \pounds 10k to everyone up to the age of 25 – but there is greater opposition to giving this as cash rather than a tax break...

SPLIT SAMPLE A: Some experts have suggested that every young person is given a one-off payment of £10,000 at the age of 25, to help them start off in life. This would be paid by for increases in inheritance tax, and could only be used for certain purposes such as training, setting up a business, mortgage deposits or pension savings. To what extent do you support or oppose this idea?



Base: 1,005 UK adults aged 18+, surveyed 27 Feb-6 Mar 2023

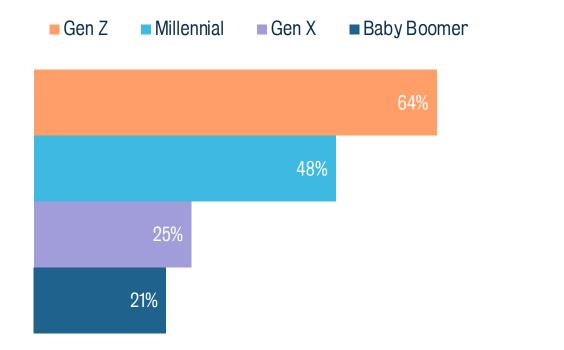
SPLIT SAMPLE B: Some experts have suggested that every young person is given a tax incentive where they would pay less tax on their income to help them start off in life. This reduction in tax would be up to a value of \pounds 10,000. This would be paid by for increases in inheritance tax, and could only be used for certain purposes such as training, setting up a business, mortgage deposits or pension savings. As it is paid as a tax incentive, it would ensure the young people are working in order to receive it. To what extent do you support or oppose this idea?

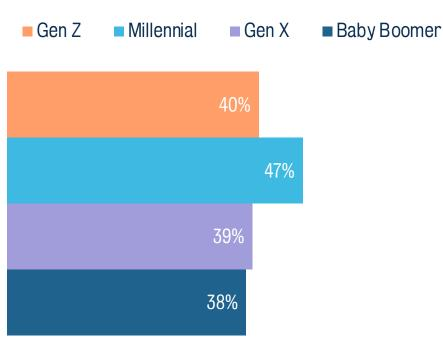
14%	27%	20%	17%	13%	9%

...but this varies greatly by generation: older people are much less supportive of a cash payment, while there is little difference between generations on tax incentives

Some experts have suggested that every young person is given a one-off payment of $\pounds 10,000$ at the age of 25, to help them start off in life. This would be paid by for increases in inheritance tax, and could only be used for certain purposes such as training, setting up a business, mortgage deposits or pension savings. To what extent do you support or oppose this idea? (% who say they support)

Some experts have suggested that every young person is given a tax incentive where they would pay less tax on their income to help them start off in life. This reduction in tax would be up to a value of £10,000. This would be paid by for increases in inheritance tax, and could only be used for certain purposes such as training, setting up a business, mortgage deposits or pension savings. As it is paid as a tax incentive, it would ensure the young people are working in order to receive it. To what extent do you support or oppose this idea? (% who say they support)





The big picture

- 1. The public are worried about inequality, and increasingly recognise the shifting power implications from extreme wealth concentration.
- 2. But the public also don't see one magic bullet: there is a very even split of top priorities across broad domains.
- 3. There are favoured measures within each domain but maybe the strongest cues are in what the public are *least* likely to support. It may be tough to make compelling cases on these interventions, but they should be explored more.
- 4. There are important differences in levels of support on some measures by life stage, politics and broader mindset, including whether people see inequalities as down to individual or structural factors. *But* the bigger picture is of relatively consistency across the public: there is plenty of potential for common ground.
- 5. There are many other potential solutions to inequality (and poverty) that haven't been included in this polling, such as early interventions to tackle health inequalities, universal basic services, efforts to support local economic growth, action on housing quality, measures related to air pollution and the climate crisis, various social security reforms, interventions to help people with the cost of energy and food, reforms to the citizenship curriculum, electoral reform, supporting trades unions and so on.
- 6. More research is needed on these and on issues such as the impacts and costs of different policy solutions, the influence of issue salience and framing on public attitudes, the difference between public perceptions of 'administrative' and 'political' credibility, how people think about trade-offs, and how attitudes are influenced by very detailed proposals rather than by more general policy ideas. We will be examining these in future work.



As the election countdown begins and the political parties prepare their manifestos, it is vital that we have the best ideas for fixing poverty and tackling inequalities on the table.

To galvanise the debate, the APPG on Inclusive Growth, the Policy Institute at King's College London and the Fairness Foundation have carried out new research into public attitudes to inequality and to a wide range of potential policy solutions, to help explore whether and where there might be an emerging consensus on those solutions that could unite a broad cross-section of the public, as well as experts and political parties.

Survey details

Opinium surveyed 2,000 UK adults online between 27 February and 6 March 2023. Results are weighted to be nationally and politically representative.

Data from 2018 taken from an Opinium online survey of 2,007 nationally representative UK adults, with fieldwork conducted between 29 March and 3 April 2018.

inclusivegrowth.co.uk

kcl.ac.uk/policy-institute

fairnessfoundation.com